

FY2026 MANUAL OF FEES PRESENTATION

JULY 14, 2025 SPECIAL MEETING

City of Broken Arrow

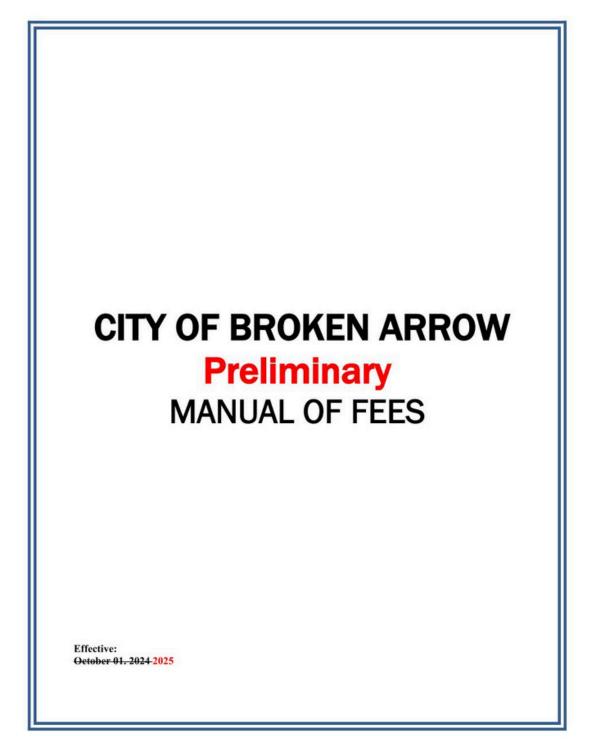




Manual of Fees

On an annual basis the City reviews the Manual of Fees charges for services including utility rates

City of Broken Arrow





Review of Proposed Changes to Non-Utility Fees

- Fees Originating in Community Development- 3% increase
 - Building Permit
 - Trade Permit
 - Building/Electrical/Pl umbing/Mechanical Inspection
 - Misc. Permit
 - Zoning Application
 - PUD

- Contractor Registration Fees- 3% Increase
 - Electrical Contractor
 - General
 - Contractor/Builder
 - Plumbing Contractor

*This is not an inclusive list of all fee changes. For a full list of fee changes please reference the Manual of Fees.

City of Broken Arrow

Broken Arrow Municipal Authority

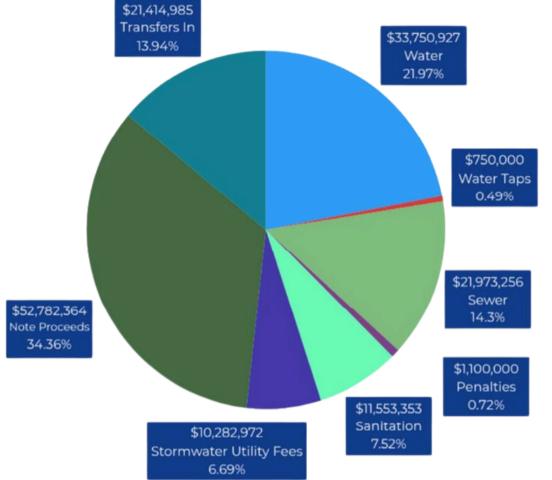
• Cemetery Fees- 2.5% Increase

• License/Registration Fees- 3% Increase



BAMA

Broken Arrow Municipal Authority Revenues & Expenditures



BAMA Revenue

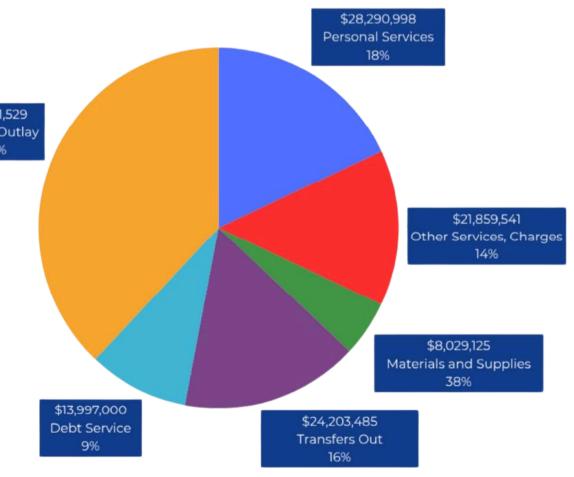
- Water
- Sewer
- Sanitation (Solid Waste & Recycling)
- Stormwater
- Note Proceeds
- Transfers-In
- Water Taps
- Penalties

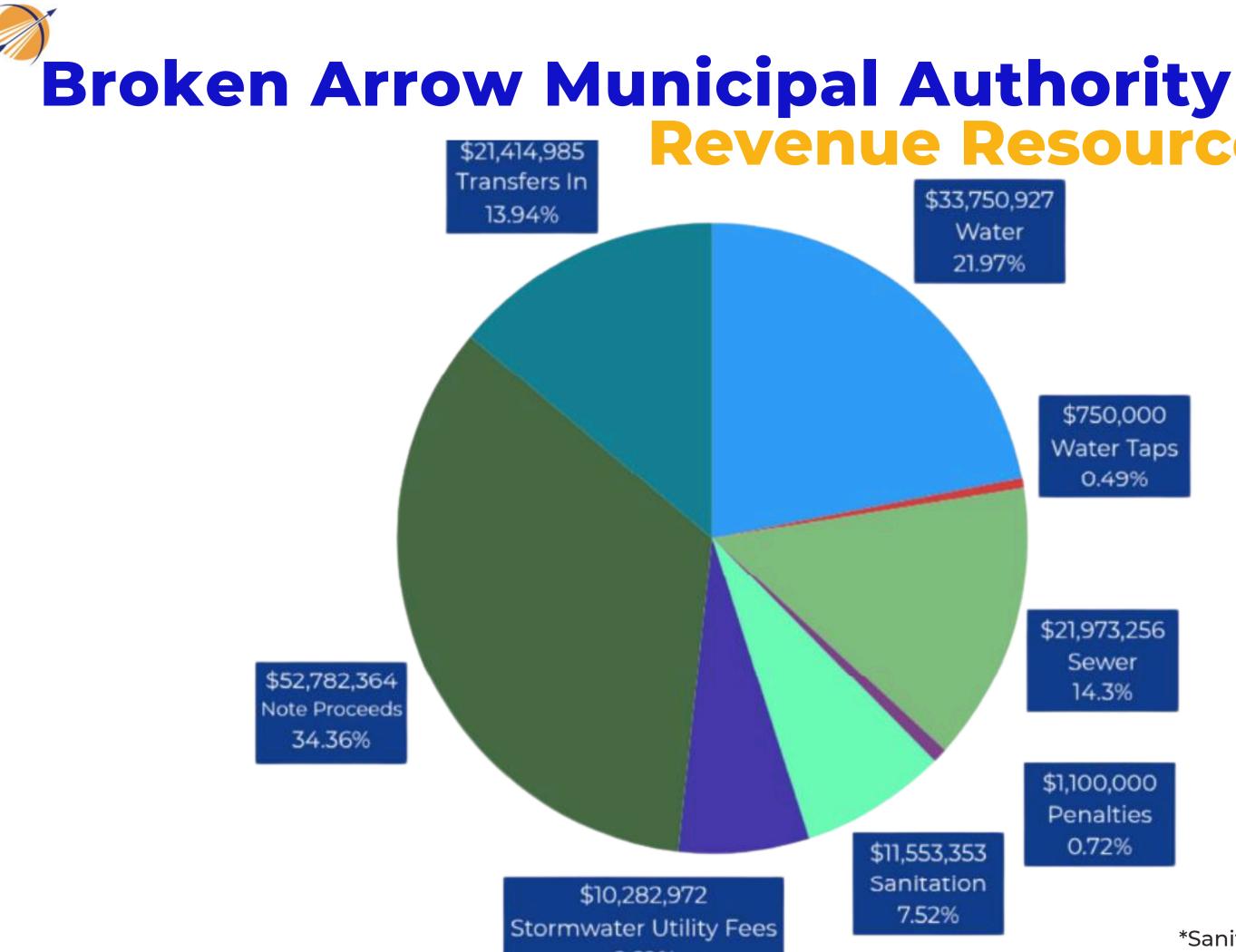
\$58,161,529 Capital Outlay 38%

City of Broken Arrow

BAMA Expenses

- Personnel Services
- Other Services & Charges
- Materials & Supplies
- Transfers Out
- Debt Service
- Capital Outlay





City of Broken Arrow

Broken Arrow Municipal Authority Revenue Resources FY2026

> \$750,000 Water Taps 0.49%

\$21,973,256 Sewer 14.3%

\$1,100,000 Penalties 0.72%

*Sanitation refers to Solid Waste & Recycling

Broken Arrow Municipal Authority Broken Arrow Municipal Authority Expenses by Classification FY2026

\$28,290,998 **Personal Services** 18% \$58,161,529 **Capital Outlay** 38% \$21,859,541 Other Services, Charges 14% \$8,029,125 Materials and Supplies 38% \$13,997,000 \$24,203,485 **Debt Service Transfers** Out 9% 16%

City of Broken Arrow



Current Charges on Utility Bill

- Water
- Wastewater
- Stormwater
- Solid Waste & Recycling
- Life Ride
- Street Lights

City of Broken Arrow





UTILITY BILL COMPARISON AVERAGE BILL

Itemized Serive Charge		FY25 Current		Rate Change	FY26 Proposed		Change
Water Service	Usage	Rate	Charges		Rate	Charges	
Usage Charge	7,300	\$6.54	\$47.74	\$0.32	\$6.86	\$50.08	
Base Rate		\$11.79	\$11.79	\$1.26	\$13.05	\$13.05	a sana a
Sub-Total			\$59.53			\$63.13	\$3.60
Sewer Service	Usage	Rate	Charges		Rate	Charges	
Usage Charge	4,500	\$5.43	\$24.44	\$1.03	\$6.46	\$29.07	
Base Rate		\$13.55	\$13.55	\$3.10	\$16.65	\$16.65	
Sub-Total			\$37.99			\$45.72	\$7.74
Stormwater Service			\$10.22	\$0.50		\$10.72	\$0.50
Refuse (Trash) Service			\$24.25	\$2.50		\$26.75	\$2.50
Life Ride (EMS) Charge			\$6.45	\$0.00		\$6.45	\$0.00
Street Light Fee			\$2.50	\$0.00		\$2.50	\$0.00
Total Customer Charges	ļ	ļ	\$140.94	\$7.36		\$155.27	\$14.33

City of Broken Arrow



Contributing Factors for Necessity of Rate Increases

- Increased costs of operations
 - Tipping fee increases- Solid Waste/Sewer Sludge Disposal
 - Asphalt cost increases
 - Construction cost increases
 - Chemical cost increases at water/wastewater plants
 - Electricity cost increases
- Added Vehicle Replacement Fund
- Additional Personnel- 8 New Employees
- Pay Increases for Personnel- Cost of Living Pay Increases
- Getting each individual utility to stand independently

City of Broken Arrow



Increase in Expenses

Solid Waste and Recycling

- In the last 3-5 years there's been an increase of approximately \$1.2M/year for:
 - Tipping Fees (disposal)- 97% increase
 - Recycling Fees- 79% increase
 - Automatic Side Loading Trucks- 51% increase per truck
 - The Met Fees (recycling drop off)- 25% increase

Utilities (Water/Sewer)

- Lab services- 61% increase
- Power (PSO/electric)- 20% increase
- Chemical Services- 19% increase

Stormwater

- Concrete- 8% increase
- Aggregate (rock)-10% increase
- Backfill Sand- 53% increase
- Topsoil- 41% increase

Administrative/Operational

- Employee Costs/Benefits
 - Increase to stay competitive in current job market
 - Additional Employees to maintain system operations in a growing city
- Construction Cost Increase (Projects)
- Equipment Cost Increase





Municipalities with tiered rate structure for water usage

- Oklahoma City
- Edmond
- Owasso
- Jenks
- Coweta
- Rural Water District 4

Municipalities with a monthly Stormwater fee

- Broken Arrow -\$10.72
- Tulsa -\$13.69
- Edmond -\$6
- Bixby -\$4
- Oklahoma City -\$6.71
- Jenks -\$6.50
- Owasso -\$7.50

Municipalities with a monthly Liferidetype fee

- Broken Arrow -\$6.45
- Jenks -\$3.50

UTILITY SERVICE	FISCAL YEAR 2025	RATE CHANGE	FISCAL YEAR 2026
WATER METER	\$11.79	\$1.26	\$13.05
WATER RATE	\$6.54	\$0.32	\$6.86
WATER USE (7,300 GALLONS)	\$47.74	\$2.34	\$50.08
SEWER METER	\$13.55	\$3.10	\$16.65
SEWER RATE	\$5.43	\$1.03	\$6.46
SEWER USE (4,500 GALLONS)	\$24.44	\$4.64	\$29.07
STORMWATER	\$10.22	\$0.50	\$10.72
SOLID WASTE & RECYCLING	\$24.25	\$2.50	\$26.75
STREETLIGHT	\$2.50	\$0.00	\$2.50
LIFERIDE	\$6.45	\$0.00	\$6.45
TOTAL BILL	\$140.94	\$14.33	\$155.27

Green text is the rate per 1,000 gallons. Those numbers are used to figure the usage cost and are not included in the tally of the total bill numbers. Based on the water and sewer usage above, the average monthly bill would increase \$14.33 or 10.2% year over year.

City of Broken Arrow

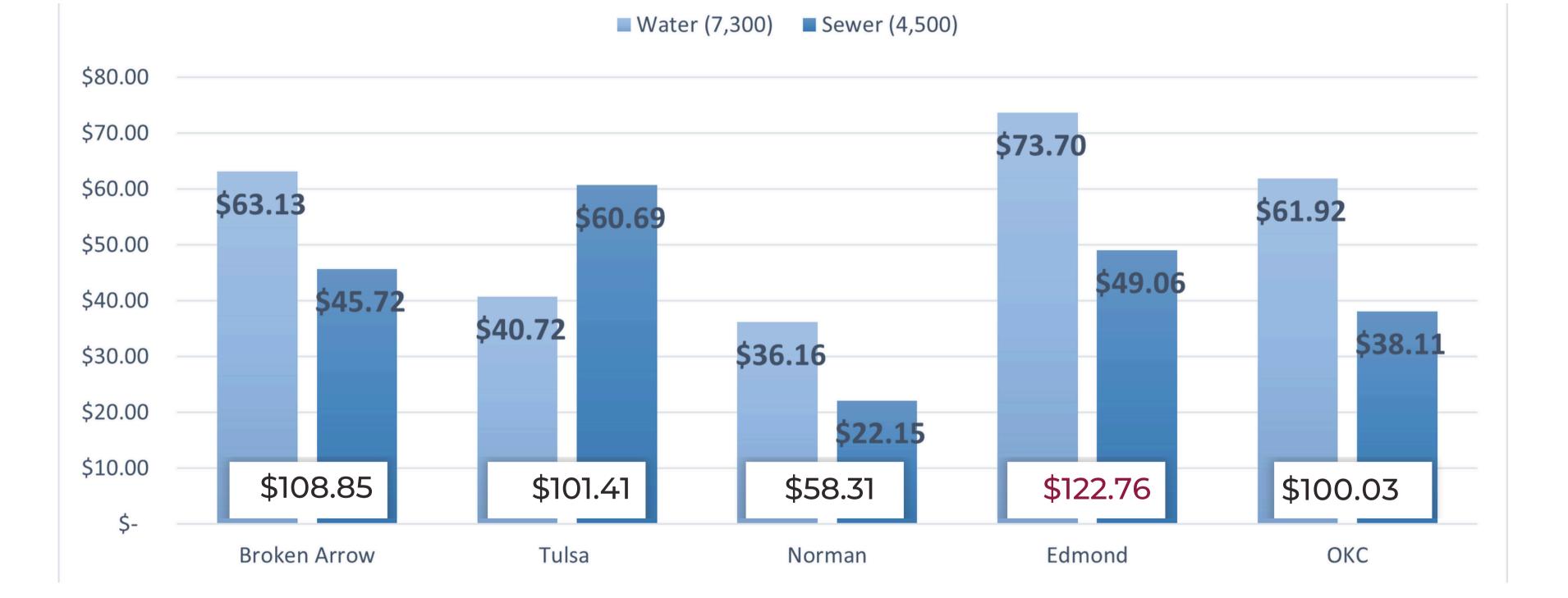
Broken Arrow Municipal Authority Utility Bill Comparison Year-to-Year Based on **Proposed FY26 Rates**



Water/Sewer Utilities Cost Comparison of Monthly Charges Fiscal Year 2026

City of Broken Arrow

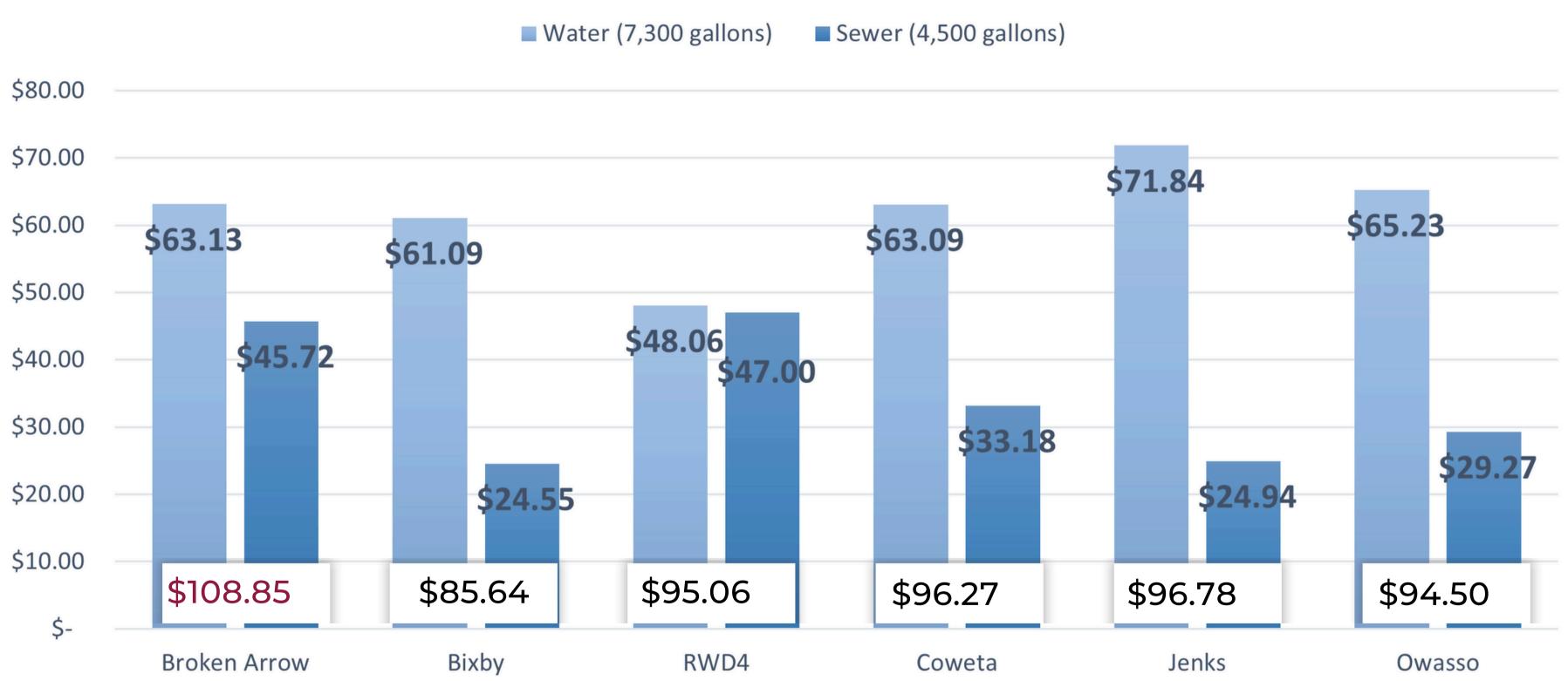
Water/Sewer Utilities Cost Comparison of Monthly Charges



*Total water and sewer charges based on recommended rate increases in proposed Manual of Fees for Fiscal Year 2026



Water/Sewer Utilities Cost Comparison of Monthly Charges



*Total water and sewer charges based on recommended rate increases in proposed Manual of Fees for Fiscal Year 2026



Water/Sewer Utilities Cost Comparison of Monthly Charges Water (7,300 gallons) Sewer (4,500 gallons)



*Total water and sewer charges based on recommended rate increases in proposed Manual of Fees for Fiscal Year 2026





Key **Takeaways**

- On an annual basis the City reviews the Manual of Fees charges for services including utility rates
 - Proposed rate increases allow for:
 - Each utility to stand independently
 - Revenue to be generated to cover FY2026 budgeted costs
 - The City to continue to provide reliable and high quality service to its citizens

City of Broken Arrow



City of Broken Arrow

